Features

- Records 10-Gigabit Ethernet streams
- TCP and UDP protocols
- Optical 10GbE interfaces
- Aggregate recording rates to 1.6 GB/sec
- Up to 100 terabytes storage to NTFS RAID disk array
- RAID levels of 0, 1, 5, 6, 10, and 50
- 4U or 5U 19-inch industrial rackmount PC server chassis
- Windows[®] workstation with a high performance Intel Core[™] i7 processor
- SystemFlow[®] GUI virtual instrumentation panel for fast, intuitive operation
- C-callable API for integration of recorder into applications
- File headers include time stamping and recording parameters
- Optional GPS time and position stamping



General Information

The Talon[®] RTS 2715 is a complete turnkey recording system for storing one or two ten-gigabit Ethernet (10GbE) streams. It is ideal for capturing any type of streaming sources including live transfers from sensors or data from other computers and supports both TCP and UDP protocols.

Using highly-optimized disk storage technology, the system achieves aggregate recording rates up to 1.6 GB/sec. Rear panel SFP+ connectors can accommodate multi-mode or single-mode fibre interfaces. Optional GPS time and position stamping accurately identifies each record in the file header.

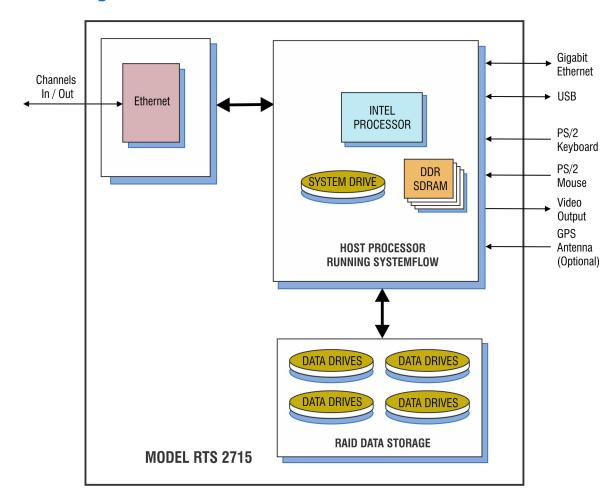
Flexible Architecture

The RTS 2715 is configured in a 4U or 5U 19" rack-mountable chassis, with hot-swap data drives, front panel USB ports and I/O connectors on the rear panel. Systems are scalable to accommodate multiple chassis to increase channel counts and aggregate data rates. All recorder chassis are connected via Ethernet and can be controlled from a single GUI either locally or from a remote PC.

Multiple RAID levels, including 0, 1, 5, 6, 10 and 50, provide a choice for the required level of redundancy. The hot-swappable HDDs provide storage capacities of up to 100 TB in a single 6U chassis.



2715 Block Diagram



SystemFlow Software

All Talon recorders include the Pentek SystemFlow[®] recording software. SystemFlow software provides three ways for users to configure and control a Talon recorder:

- The SystemFlow GUI provides a point-andclick user interface. It includes Configure, Record, Playback, and Status screens, each with intuitive controls and indicators. The user can easily move between screens to configure parameters, control and monitor a recording, and play back a recorded stream.
- The SystemFlow API provides a set of Ccallable libraries that allow engineers to develop their own user interface to configure and control their Talon recorder.
- The SystemFlow Telnet interface provides a simple set of commands to configure and control the recorder. This eliminates the need for any software development and is most suitable for unmanned operation.

SystemFlow software allows the recorder to be set up to run autonomously by implementing scripts using the API or telnet interface. All three interfaces can be run from a remote connection over Gigabit Ethernet.

A simple header that holds the recording parameters is added to the beginning of the file. An optional GPS receiver allows the user to precisely timestamp files and optionally track the recorder's position throughout a mission. The system records all data to the native NTFS file system, allowing for quick and easy access to the data from any computer.

Click below to view a video about SystemFlow.



SystemFlow Simulator

To learn more about the SystemFlow Software, you can download and install the free SystemFlow Simulator to your desktop or laptop PC. The SystemFlow Simulator allows you to learn how to use the Talon recording system's SystemFlow software interface before you acquire a recorder or while you are waiting for delivery of a Talon recording system.

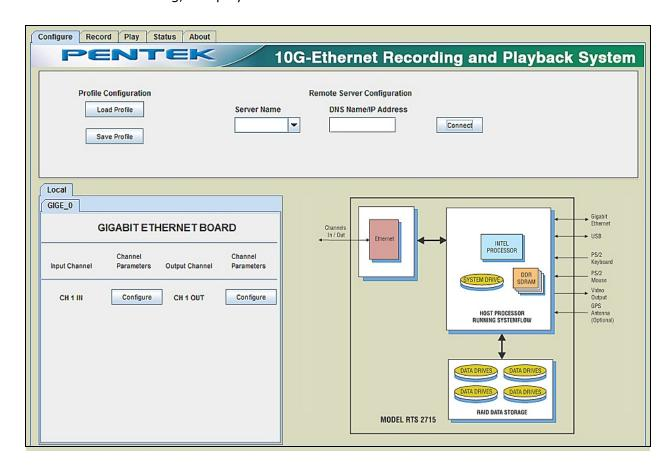
The Simulator can simulate the operating environment of all the different Talon recorder models. The Simulator also demonstrates the SystemFlow Signal Viewer by playing recorded signals to simulate the appearance of live signals being digitized and recorded by a Pentek analog signal recorder.

Features

- Provides real-time recording system simulation
- Demonstrates SystemFlow signal & file viewer tools
- Capable of simulating all Talon analog and digital recording systems
- Full Talon SystemFlow GUI
- Simulator can be used to develop Talon system profiles for use in the final system
- Can be used with the SystemFlow API to develop and test custom user interface

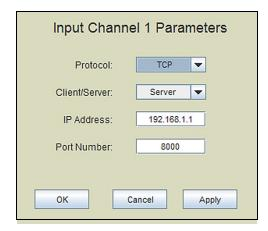
SystemFlow Main Interface

The RTS 2715 GUI shows a block diagram of the system and provides the user with a control interface for the recording system. It includes Configure, Record, Playback, and Status screens, each with intuitive controls and indicators. The user can easily move between screens to configure parameters, control and monitor a recording, and play back a recorded stream.



Setting System Parameters

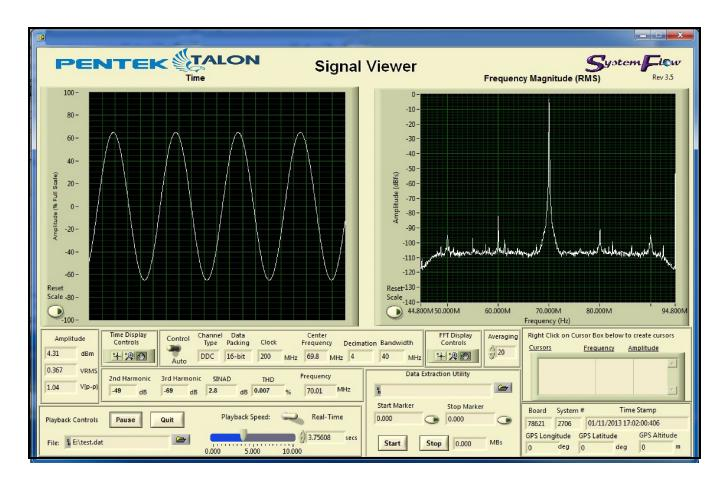
Parameters are entered for each input or output channel specifying UDP or TCP protocol, client or server connection, the IP address and port number. All parameters contain limit-checking and integrated help to provide an easier-to-use out-of-the-box experience.



Signal Viewer

The SystemFlow Signal Viewer includes a virtual oscilloscope and spectrum analyzer for signal monitoring in both the time and frequency domains. It is extremely useful for previewing live inputs prior to recording, and for monitoring signals as they are being recorded to help ensure successful recording sessions. The viewer can also be used to inspect and analyze the recorded files after the recording is complete.

Advanced signal analysis capabilities include automatic calculators for signal amplitude and frequency, second and third harmonic components, THD (total harmonic distortion), and SINAD (signal to noise and distortion). With time and frequency zoom, panning modes, and dual, annotated cursors to mark and measure points of interest, the SystemFlow Signal Viewer can often eliminate the need for a separate oscilloscope or spectrum analyzer in the field.



SystemFlow API

SystemFlow includes a complete API (Application Programming Interface) supporting control and status queries of all operations of the Talon recorder from a custom application.

High-level C-language function calls and the supporting device drivers allow users to incorporate the RTS 2715 as a high-performance server front end to a larger system. This is supported using a socket interface through the Ethernet port, either to a local host or through an internet link for remote, standalone acquisition. Recorded NTFS files can be easily retrieved through the same connection.

Below is an example of controlling recording via the SystemFlow API.

```
//transfer until end of disk
ൎ
         else if (transferType == TRANSFER_END_OF_DISK)
             recordParams->transferTime
                                            = 0;
             recordParams->transferLength = 0;
         SetConsoleTextAttribute (hConsole, FOREGROUND GREEN | FOREGROUND INTENSITY );
         printf("\nCase 6: RTS_Record\n");
         SetConsoleTextAttribute (hConsole, wOldColorAttrs);
         //trigger immediately
         if(recordParams->trigger == RTS TRIGGER IMMEDIATELY)
             //send record command
             if ((error = RTS_Record(++msgNum,
                                      serverInfo,
                                      recordParams,
                                      recordChanId,
                                      fileName[0])) != RTS_SUCCESS)
                 printf("Record Error # 0x%lx.\n", error);
                 exitHandler(error);
                  goto freeMem;
             Sleep(500);
         else if(recordParams->trigger == RTS_WAIT_FOR_SW_TRIGGER)
             //send record command which set up record and start DMA
             if ((error = RTS_Record(++msgNum,
                                      serverInfo,
                                      recordParams,
                                      recordChanId,
                                      fileName[0]\\ != RTS SUCCESS\
```

SystemFlow Telnet

The Talon telnet facility is an optional feature that can be requested when ordering one of Pentek's Talon recording systems. The Talon telnet facility allows you to control a Talon recorder from a remote computer. You also can use the Talon recorder's SystemFlow Signal Viewer to remotely monitor real-time data.

Pentek's Telnet Facility for Talon Recording Systems User's Guide provides instructions for setting up telnet access and describes all the supported commands.

Below is an example of use of the "record" command:

```
💤 127.0.0.1 - PuTTY
record chan 1, 4 fname e:\chan1.dat, e:\chan2.dat
ACK
status
Channel 1 Status RECORDING Position 71.3 MBs Time 5.704 sec
Channel 2 Status STOPPED Position 0 MBs Time 0 sec
Channel 3 Status STOPPED Position 0 MBs Time 0 sec
Channel 4 Status RECORDING Position 71.3 MBs Time 5.704 sec
```

Specifications

PC Workstation

Operating System: Windows Processor: Intel Core i7 processor

SDRAM: 8 GB

RAID

Storage: 2 - 100 TB

Drive Type: Hard disk drives

Supported RAID Levels: 0, 1, 5, 6, 10 and 50

Physical and Environmental

Dimensions

4U Long Chassis: 19" W x 26" D x 7" H **5U Long Chassis:** 19" W x 26" D x 8.75" H

Weight: 50-80 lb

Operating Temp: +5° to +45° C Storage Temp: -40° to +85° C

Relative Humidity: 5 to 95%, non-condensing Power Requirements: 100 to 240 VAC, 50 to 60 Hz,

-400 W

Ordering Information

Click here for more information.

Interface Options		
Option -101	Gigabit Ethernet	
Option -102	10-Gigabit Ethernet	
Channel Configuration		
Option -201	1- Ethernet port	
Option -202	2- Ethernet ports	
Option -204	4- Ethernet ports	
Option -208	8- Ethernet ports	
Note: Option -208 available only with Option -101		
10GbE Interface		
Option -280	SFP+ connectors	
Option -281	Multi-mode optical, LC connectors	
Option -282	Single-mode optical, LC connectors	
Option -284	RJ45 Connector	
RAID		
Option -285	RAID 5 configuration	
Option -286	RAID 6 configuration	
Memory		
Option -309	16 GB system memory	
Option -310	32 GB system memory	
Option -311	64 GB system memory	
Storage Options		
Option -406	2.0 TB HDD storage capacity	

Option -411	4.0 TB HDD storage capacity
Option -416	8.0 TB HDD storage capacity
Option -421	16.0 TB HDD storage capacity
Option -423	20.0 TB HDD storage capacity
Option -439	30.0 TB HDD storage capacity
Option -450	45.0 TB HDD storage capacity
Option -460	60.0 TB HDD storage capacity
Option -480	100.0 TB HDD storage capacity
Note: Option -450 and -460 require a 5U Chassis; Options -480, -486, and -488 require a 6U chassis	
General Options (append to all options)	
Option -261	GPS time and position stamping
Option -264	IRIG-B time stamping
Option -625	Removable OS drive enclosure
Contact Pentek for compatible Option combinations. Storage and General Options may change, contact Pentek for latest information.	

Pricing and Availability

To learn more about our products or to discuss your specific application please contact your local representative or Pentek directly:

Pentek, Inc. One Park Way

Upper Saddle River, NJ 07458 USA

Tel: +1 (201) 818-5900 Email: sales@pentek.com

Lifetime Applications Support

Pentek offers the worldwide military embedded computing community shorter development time, reliable, rugged solutions for a variety of environments, reduced costs, and mature software development tools. We offer free lifetime support from our engineering staff, which customers can depend on through phone and email, as well as software updates. Take advantage of Pentek's 30 years of experience in delivering high-performance radar, communications, SIGINT, EW, and data acquisition MIL-Aero solutions worldwide.