#### Model 2590

# Small Form Factor

## **Features**

- Rugged 1/2 ATR MIL-spec chassis for harsh mechanical and thermal environments
- Environmentally sealed
- Internally conduction-cooled
- Fully sealed for RF emissions with EMI power line filter
- MIL-STD circular connectors
- Compact and lightweight: 18 lb (8 kg)
- QuickPac<sup>®</sup> drive packs allow quick removal of all data storage via the front panel
- Can offload data from QuickPac drive packs via an optional data offload system, allowing the Talon recorder to remain deployed in the field
- Ideal for UAVs, military vehicles, aircraft pods and outdoor environments
- RF/IF recording with eight phase coherent 250 MHz 16-bit A/Ds
- Sustained real-time record rates up to 4 GB/s
- 12 to 28 VDC power supply
- Optional GPS receiver for precise time and position stamping
- SystemFlow<sup>®</sup> GUI, SystemFlow<sup>®</sup> API, and Signal Viewer analysis tools
- Optional telnet remote connection to recorder

# **General Information**

Pentek's Talon<sup>®</sup> RTX Small Form Factor (SFF) recorders provide the performance of large rackmount recorders in the smallest footprint available in Pentek's Talon Recording System product line. Packaged in an extremely rugged 1/2 ATR form factor, these recorders provide high-performance processing, high speed data storage and large solid state storage capacity.

Optimized for SWaP (size, weight, and power), Talon RTX SFF recorders are packaged in a 1/2 ATR footprint, measuring 7.688" H x 4.880" W x 14.125" D and weighing only 22 pounds (10 kg). These recorders are capable of sustained real-time recording speeds up to 4 GB/s and can hold up to 61 TB of SSD storage.

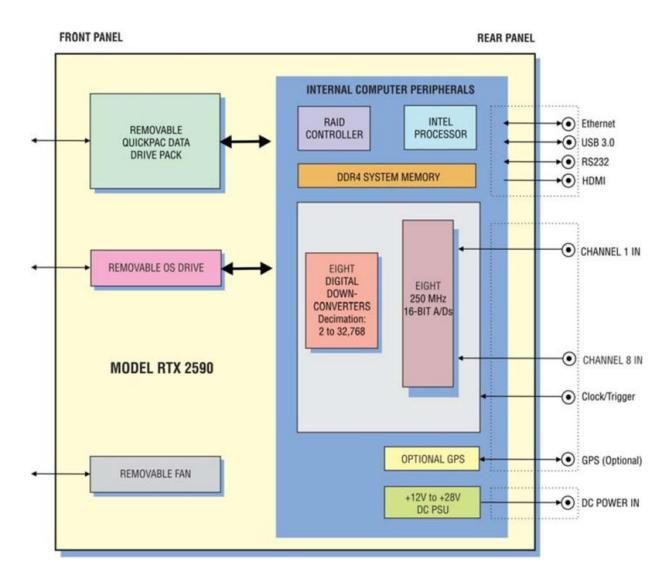
Power consumption has been greatly reduced in this package. A standard system will draw approximately 125 Watt full operation.

The Model RTX 2590 provides eight phase-coherent channels of 250 MHz 16-bit A/Ds, allowing users the ability to capture up to 100 MHz of RF/IF signal bandwidth per channel with excellent dynamic range. It can sample RF/IF signals up to 700 MHz and provides digital downconverters with selectable decimation of 2 to 32,768.





#### **2590 Block Diagram**



#### **Extremely Rugged Design**

Designed to operate in the toughest environments, the recorder chassis keeps all electronics sealed from the outside environment and removes heat by conducting to forced-air cooling channels. Designed to operate from  $-40^{\circ}$  to  $+55^{\circ}$  C, these recorders can operate in most thermal environments, making them ideal for UAVs, aircraft pods, tight equipment bays, military vehicles and most outdoor environments.

The sealed ½ ATR chassis uses MIL-STD circular connectors for I/O to control RF emissions while protecting the recorder's electronics from humidity, water, dust, sand and salt fog. In addition to meeting MIL-STD 461 specifications for radiated RF emissions, conducted emission military specifications are met by design with a built-in conducted emissions filter.

Designed to handle high levels of shock and vibration, this extremely rugged chassis supports Pentek's extensive line of I/O front-ends, providing multichannel, wide bandwidth RF recording and a variety of digital interface recording options. An optional GPS receiver provides precise time stamping of recordings and can track and record the GPS position of the system during operation.



# **QuickPac Drive Packs**

The Pentek QuickPac drive packs add a valuable convenience to the RTX SFF 1/2 ATR recorder by providing the ability to quickly remove all data storage from the recorder via the front panel. With up to 61 TB of solidstate data storage capacity, QuickPac drive packs can be easily removed from the recorder by loosening a set of captive thumb screws. A separate operating system drive can be removed as well, allowing users to extract all non-volatile memory from the system in just a few seconds.

QuickPac drive packs include a high insertion cycle connector to provide an extremely durable data storage drive for Talon recorders. Spare QuickPac drive packs can replace full ones in seconds to minimize mission downtime. QuickPac drive packs filled with mission data can be taken to the lab where data can be retrieved, post-processed and archived with a Talon offload system.







# Sealed Chassis with Cooling Design

The Talon RTX SFF chassis seals the internal electronics from the outside environment by providing an inner plenum that is designed to extract heat from the internal electronics via conduction. The plenum is supplemented by a removable fan that is used to pull air from the front of the chassis and exhaust it through the rear. Only the fan is exposed to the outside environment, assuring the electronics are protected in the sealed chassis. The removable fan pulls air from the front of the chassis across heat sinks that are welded to the inner plenum of the chassis.

The welded heat sinks are attached directly to all heatgenerating electronics within the sealed chassis, providing a conduction-cooled path to the inner plenum. This assures optimal cooling while maintaining a sealed design. The inner plenum can be replaced to provide other cooling options, such as liquid or conduction cooling.




# **Data Offload System**

The Talon Model 2580 is a data offload system for Talon RTX SFF (Small Form Factor) 1/2 ATR recorders. This is an optional product that is ordered separately.

The Talon RTX SFF recorder's QuickPac drive pack can be quickly removed from the recorder's front panel by loosening six thumb screws and then inserted in the slot on the 2580 front panel. Data stored on the removable Talon QuickPac drive pack can be accessed and offloaded for analysis, allowing the Talon recorder to remain deployed in the field.

A monitor, keyboard, and mouse can be attached to the 2580, and data can be analyzed or offloaded via removable SATA drives, DVD, Ethernet and USB ports. For more details, refer to the 2580 datasheet.



# **Rear Panel I/O**

The Talon RTX SFF rear panel I/O provides circular connectors for power and computer I/O. Bulkhead mounted SMA connectors for RF signals, GPS, clocks and triggers are sealed with gaskets for moisture and RF emissions protection. Optical I/O is provided via an optional rear panel connection.



#### **SystemFlow Overview**

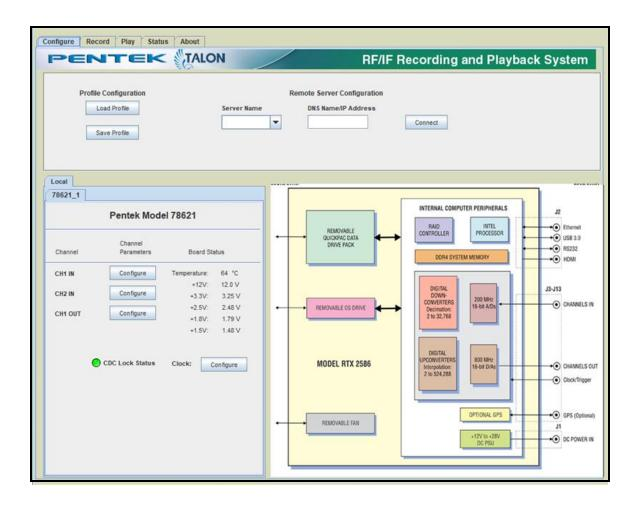
All Talon recorders include the Pentek SystemFlow<sup>®</sup> recording software. SystemFlow software provides three ways for users to configure and control a Talon recorder:

- The SystemFlow GUI provides an easy out-of-the-box experience which allows the operator to open the box and begin recording with a point and click user interface.
- The SystemFlow API provides a set of C-callable libraries that allow engineers to develop their own user interface to configure and control their Talon recorder.
- The SystemFlow Telnet interface provides a simple set of commands to configure and control the recorder. This eliminates the need for any software development and is most suitable for unmanned operation.

SystemFlow software allows the recorder to be set up to run autonomously by implementing scripts using the API or telnet interface. All three interfaces can be run from a remote connection over Gigabit Ethernet and all allow for easy access to recorded files.

# SystemFlow GUI

The SystemFlow GUI shows a block diagram of the system and provides the user with a control interface for the recording system. It includes Configure, Record, Playback, and Status screens, each with intuitive controls and indicators. The user can easily move between screens to configure parameters, control and monitor a recording, and play back a recorded stream.



#### SystemFlow API

SystemFlow includes a complete API (Application Programming Interface) supporting control and status queries of all operations of the Talon recorder from a custom application.

High-level C-language function calls and the supporting device drivers allow users to incorporate the RTX 2590 as a high-performance server front end to a larger system. This is supported using a socket interface through the Ethernet port, either to a local host or through an internet link for remote, standalone acquisition. Recorded NTFS files can be easily retrieved through the same connection.

Below is an example of controlling recording via the SystemFlow API.

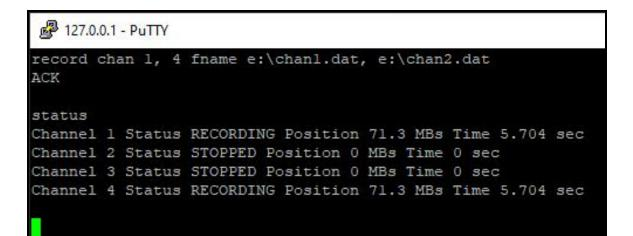
```
//transfer until end of disk
Ó
         else if (transferType == TRANSFER_END OF_DISK)
             recordParams->transferTime
                                            = 0;
             recordParams->transferLength = 0;
         SetConsoleTextAttribute (hConsole, FOREGROUND GREEN | FOREGROUND INTENSITY );
         printf("\nCase 6: RTS_Record\n");
         SetConsoleTextAttribute (hConsole, wOldColorAttrs);
         if (recordParams->trigger == RTS TRIGGER IMMEDIATELY)
              //send record command
             if ((error = RTS_Record(++msgNum,
                                      serverInfo,
                                      recordParams,
                                      recordChanId,
                                      fileName[0])) != RTS_SUCCESS)
                 printf("Record Error # 0x%lx.\n", error);
                 exitHandler(error);
                  goto freeMem;
             Sleep(500);
         else if(recordParams->trigger == RTS_WAIT_FOR_SW_TRIGGER)
              //send record command which set up record and start DMA
              if ((error = RTS_Record(++msgNum,
                                      serverInfo,
                                      recordParams,
                                      recordChanId,
                                      fileName[0])) 1= RTS SUCCESS)
```

#### **SystemFlow Telnet**

The Talon telnet facility is an optional feature that can be requested when ordering one of Pentek's Talon recording systems. The Talon telnet facility allows you to control a Talon recorder from a remote computer. You also can use the Talon recorder's SystemFlow Signal Viewer to remotely monitor real-time data.

Pentek's Telnet Facility for Talon Recording Systems User's Guide provides instructions for setting up telnet access and describes all the supported commands.

Below is an example of use of the "record" command:

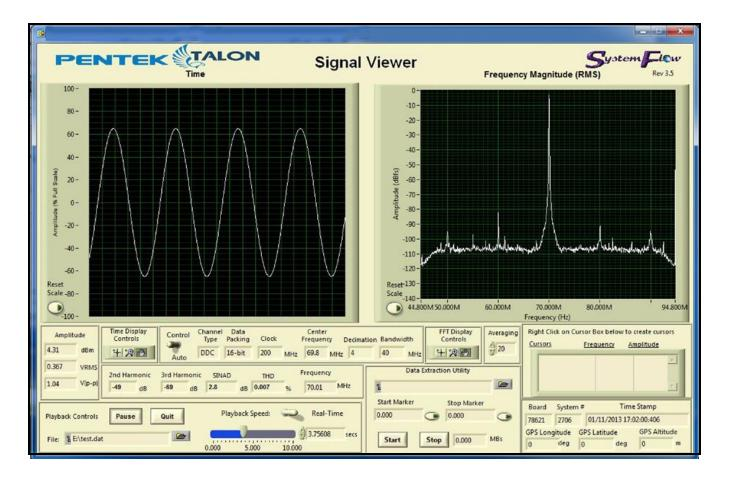




#### **Signal Viewer**

The SystemFlow Signal Viewer includes a virtual oscilloscope and spectrum analyzer for signal monitoring in both the time and frequency domains. It is extremely useful for previewing live inputs prior to recording, and for monitoring signals as they are being recorded to help ensure successful recording sessions. The viewer can also be used to inspect and analyze the recorded files after the recording is complete.

Advanced signal analysis capabilities include automatic calculators for signal amplitude and frequency, second and third harmonic components, THD (total harmonic distortion), and SINAD (signal to noise and distortion). With time and frequency zoom, panning modes, and dual, annotated cursors to mark and measure points of interest, the SystemFlow Signal Viewer can often eliminate the need for a separate oscilloscope or spectrum analyzer in the field.



#### **Specifications**

#### **Physical Characteristics**

Dimensions: 7.688" H x 4.880" W x 14.125" D (195 mm H x 124 mm W x 359 mm D
Weight: 18 lb (8 kg)
Storage: One removable QuickPac drive pack with up to 61 TB total storage
RAID Levels: 0, 5 and 6 available

One removable Operating System SSD (M.2 form factor - 250 GB standard)

#### Front Panel I/O

One removable QuickPac drive pack (Thumbscrew removable)

One removable Operating System SSD (Thumbscrew removable)

One removable System Fan (Thumbscrew removable)

#### Rear Panel I/O

Chassis power connector: Glenair 805-005-07M12-2PA

Mating cable power connector: Glenair 805-002-16M12-2SA

#### Computer I/O

Chassis Computer I/O Connector: Glenair 805-003-07M19-85SA

Signals, 1 each: HDMI, USB 3.0, Ethernet (RJ 45), RS232 (optional)

Mating cable computer I/O Connector: Glenair 802-002-16M19-85PA

**RF:** 11x SMA (female SMA bulkhead-mounted with gaskets)

#### Cooling

Conduction-cooled to inner air channel Removable fan inserted in air channel to pull air across sealed heat sinks

Optional direct conduction cooling and other methods available

#### Power

+12 to +28 VDC (+24 VDC nominal) 125 Watts power consumption typical, 170 W maximum

#### **Analog Signal Inputs**

Number of Inputs: Eight Connectors: Female bulkhead SMA connectors Input Type: Transformer-coupled (DC-coupled option available) Transformer Type: Coil Craft WBC4-6TLB Type: Texas Instruments ADS5485 Sampling Rate (fs): 10 MHz to 250 MHz Resolution: 16 bits SNR: 75 dBFS Typ. @ 70 MHz SFDR: 87 dBc Typ. @ 70 MHz Full-scale Input: +2 dBm into 50 ohms **3 dB passband:** 300 kHz to 700 MHz **Anti-Aliasing Filters:** External, user supplied

#### **Digital Downconverters**

**Decimation:** 2 to 32,768 **IF Center Frequency Tuning:** DC to *f*s, 32 bits **LO SFDR:** >120 db **DDC Usable Bandwidth:** 0.8\**f*s/D

#### **Clock Sources**

 Source: Selectable from onboard programmable VCXO, or external clock
 External Clock Connector: Female bulkhead SMA connector
 External Clock Signal Requirement: Sine wave 0 dBm to 10 dBm full scale

External Trigger

External Trigger Connector: Female bulkhead SMA External Trigger Signal Requirement: TTL

#### Processor and Memory

Processor: Intel Core i7, 7700K, 7th Generation, Quad Core, 4.2 GHz DRAM: 8 GB DDR 4, optional 16 to 32 GB

#### **Environmental**

Operating Temp: -40° to +55° C Storage Temp: -65° to +85° C Operating Altitude: 60,000 feet maximum Relative Humidity: 5 to 95%, condensing Vibration: Designed to MIL-STD-810 Method 514.5 Shock: Designed to MIL-STD-810 Method 516.5 EMI/EMC: Designed to MIL-STD-461 - CE101, CE102, CS101, RE101, RE102, RS101

# **Pricing and Availability**

To learn more about our products or to discuss your specific application please contact your local representative or Pentek directly:

Pentek, Inc. One Park Way Upper Saddle River, NJ 07458 USA Tel: +1 (201) 818-5900 Email: sales@pentek.com



# **Ordering Information**

Click here for more information.

Storage Options:	
Option -410	3.84 TB SSD
Option -415	7.68 TB SSD
Option -420	15.36 TB SSD
Option -430	30.72 TB SSD
Option -460	61 TB SSD
RAID Configuration:	
Standard	RAID Level 0
Option -285	RAID Level 5
Option -286	RAID Level 6
Additional Options:	
Option -261	GPS Time and Position Stamping
Standard	8 GB DDR Memory
Option - 309	16 GB DDR Memory
Option -310	32 GB DDR Memory
Contact Pentek for compatible Option combinations. Storage and General Options may change, contact Pentek for latest information.	

# **Accessory Products**

Power Cable	
Part Number:	2186-102
Length:	3 feet
MIL-STD Connector:	Glenair 805-002-16M12-2SA
Leads:	Two 14-gauge wires, unterminated

Power Connector	
Part Number:	2186-103
MIL-STD Connector:	Glenair 805-002-16M12-2SA

Power Connector Backshell	
Part Number:	2186-104
Backshell:	Glenair 370MS038M1006-6

Computer I/O Breakout Cable	
Part Number:	2186-202
Length:	3 feet
MIL-STD Connector:	Glenair 802-002-16M19-85PA
Breakout connectors (1 each):	HDMI female, USB 3.0 female, RJ45 female, RS232 female (optional), LVDS female (optional), power button, reset button

# Computer I/O Connector

MIL-STD Connector: Gle	nair 802-002-16M19-85PA

# Computer I/O Connector Backshell Part Number: 2186-204 Backshell: Clappin 370MS039M1410-8

1/2 ATP Tray	
Backshell:	Glenair 370MS038M1410-8

1/2 ATR Tray	
Part Number:	8380-258
Dimensions	15" L x 5.01" W x 1.223" H
Material:	.063 6061-T6 aluminum
Finish:	Chem Film per MIL-DTL-5541F, Type 1, Class 3

Spare QuickPac Drive Pack	
Part Number:	8336
Capacities:	Option 615: 7.6 TB
	Option 620: 15.3 TB
	Option 625: 30.7 TB

Model 2580	Data Offload System for Talon RTX SFF Recording Systems
Option -267	Dual 10 GigE Offload
Option -268	40 GigE Offload
Option -269	100 GigE Offload
Option - 309	16 GB System Memory
Option -310	32 GB System Memory
Option -311	64 GB System Memory

# **Lifetime Applications Support**

Pentek offers the worldwide military embedded computing community shorter development time, reliable, rugged solutions for a variety of environments, reduced costs, and mature software development tools. We offer free lifetime support from our engineering staff, which customers can depend on through phone and email, as well as software updates. Take advantage of Pentek's 30 years of experience in delivering high-performance radar, communications, SIGINT, EW, and data acquisition MIL-Aero solutions worldwide.

